Lateral Plungers • smooth, with seal - INCH 2B150.0110



Product Description

To be used for positioning and applying pressure, e.g. during painting and sandblasting. Sealed against chips and dirt.

Material

Seal • CR

Body

Aluminium Al

Spring

Stainless steel

Pin

 Steel, case-hardened, zinc-plated by galvanization

Assembly

Installation by pressing in. Formula for calculating the center distance for the mounting hole: $I_0 = z/2 + w + x$, I₀ = center distance, y = workpiece height, w = workpiece length, x = coordinate dimension, s = stroke, z = stop diameter Calculation dimension x: y greater than or equal to $I_2 - d_2/2$, then $x = d_2/2 - s$ or y smaller than $I_2 - d_2/2$, then $x = d_2/2 - s - [(I_2 - d_2/2 - y) * 0,123]$

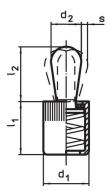
Characteristic

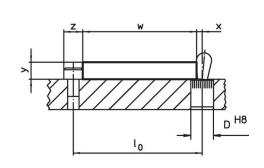
Version light spring load = spring from stainless steel

More information

- **Further products**
- Eccentric Mounting Bushings, for lateral plungers, smooth - INCH

Drawing





Order information

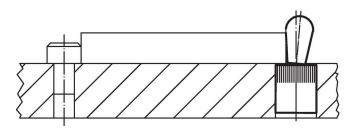
Din	mensions	Spring load	Dimer	nsions	Stroke	Location		Ĩ.	Art. No.		
d ₁	d ₂	F max. ¹⁾ ~	Ι ₁ -0.08	I ₂	S	hole D H8	max.				
	[in]	[lb]	[i	n]	[in]	[in]	[°F]	[oz]			
Pin: Steel/Light spring load											
1/4	0.118	2.2	0.275	0.157	0.04	1/4	230	0.024	2B150.0110		

1) statistical average value

Accessories

	Dimensions		Art. No.				
	d,	_					
	[in]	[oz]					
assembly tool							
	1/4	0.678	22150.0830				

Application example



Compliance

RoHS compliant

Contains lead - compliant according to exceptions 6a / 6b / 6c.

Contains SVHC substances >0,1% w/w Contains lead - SVHC list [REACH] as of 23.01.2024.

Contains Proposition 65 substances



Lead can cause cancer and reproductive harm from exposure https://www.P65Warnings.ca.gov/

Free from Conflict Minerals

This product does not contain any substances designated as "conflict minerals" such as tantalum, tin, gold or tungsten from the Democratic Republic of Congo or adjacent countries.